Portobello Community Council

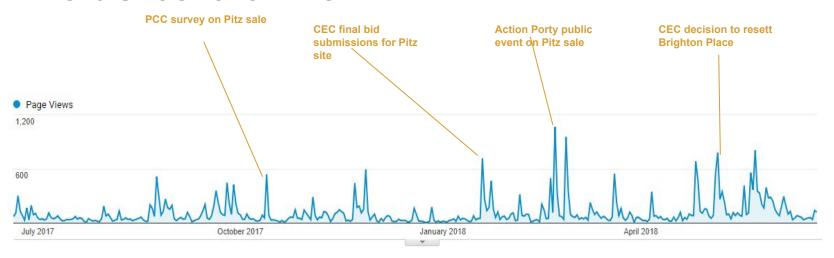
Engagement Statistics - Annual Report 2018



Website overview

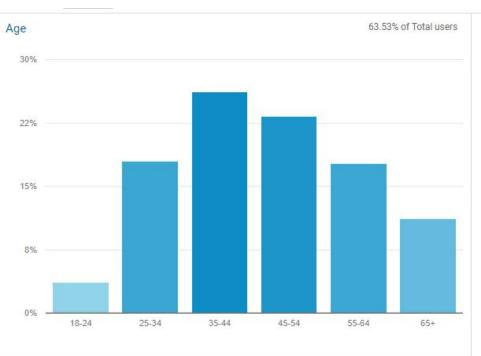


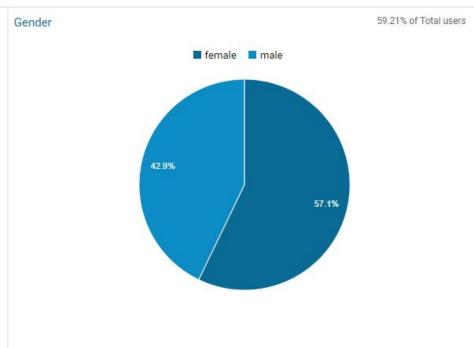
Website traffic



 Day-to-day usage driven by community matters

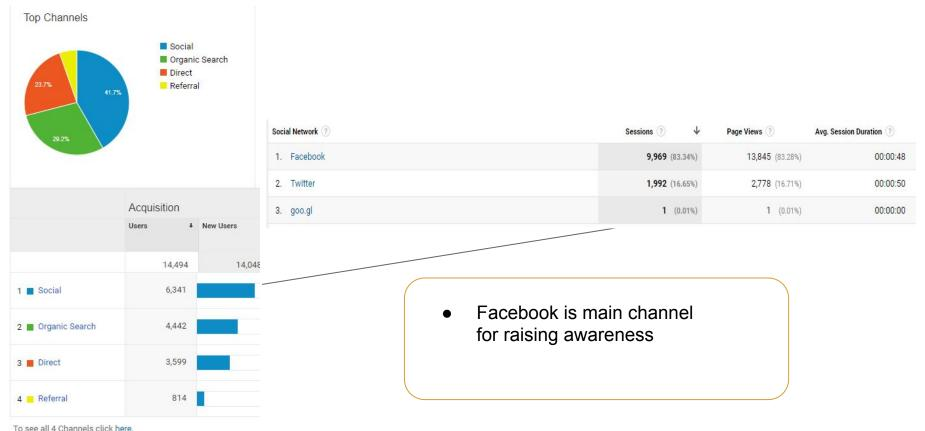
Website Demographics





This report was generated on 21/06/2018 at 20:10:34 - Refresh Report

Website Sources

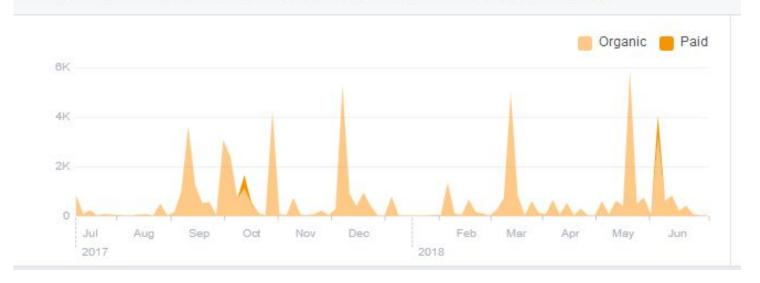


Facebook

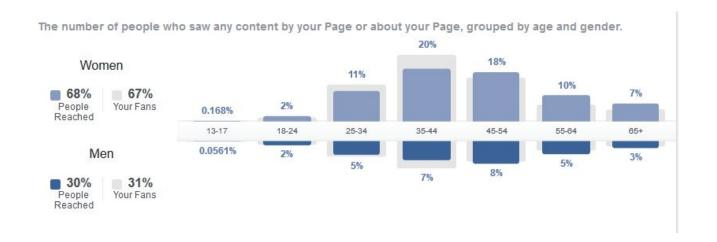
Total likes are 2,331, up from 2,212 last year and compares with 481 in May 2014

Total Reach

The number of people who had any content from your Page or about your Page enter their screen.



Facebook



More females than males reached via Facebook and females more likely to engage with posts.

Twitter



Definitions

Tweets: How many times you've posted something or passed on something someone else has posted

Following: The number of people whose tweets you will see

Followers: The number of people who have said they want to see your tweets

Portobello CC

@portobellocc

Representing Portobello on matters of community interest.

Portobello, Edinburgh

@ portobellocc.org

Joined August 2010

Tweets Tweets & replies Media

tl You Retweeted

Josiah Lockhart @josiahlockhart · Jun 22

Super excited to take to the family along to the Bellfield opening party this weekend, and that both myself and another of the #ScottishLandFund committed get the chance to see the impact of the first urban community right to buy

1,428 followers, up from 1,263 in May 2017 and 729 in 2015

oin us to

Twitter

Your Tweets earned 19.9K impressions over this 31 day period

